The Horizon-2020 ExoplANETS-A project: Advancing transit spectroscopy

Jeroen Bouwman MPIA Heidelberg + ExoplANETS-A team







<u>Exoplanet Atmosphere New Emission</u> <u>Transmission Spectra Analysis</u>



January 2018 – March 2021

Total budget of 2.2M euro, of which 1.5 M euro financed by the EU.

https://www.explore-exoplanets.eu/

Participant No	Participant organisation name	Country
1	Cea	France
2	Inta	Spain
3	Uleic	UK
4	Мрд	Germany
5	University College London	UK
6	Univie	Austria
7	Stichting Sron	Netherlands




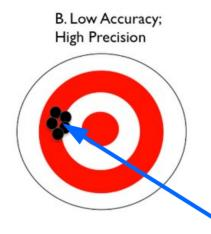
Our Goals:

- We will develop a novel data calibration and spectral retrieval tools to exploit archival data from ESA Space Science archives (HST) combined with NASA Space Archives (Spitzer) and produce a homogeneous catalog and characterization.
- To this end, we will collect a coherent and uniform database of the relevant properties of host stars from ESA Space Science archives (XMM, Gaia), combined with international space mission and ground-based data.
- These exoplanet and host star catalogs will be accompanied/interpreted with models to assess the importance of star – planet interactions.
- In addition to the delivery of high level data products, our state of the art tools will be ready for rapid exploitation of data from the James Webb Space Telescope.



Measurement Uncertainties and Bias

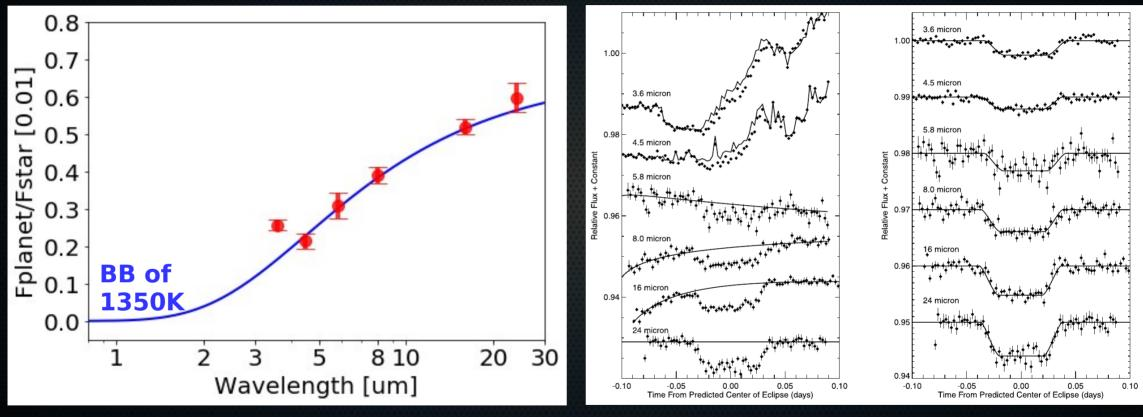




D. High Accuracy; High Precision Is identical if you don't know your target



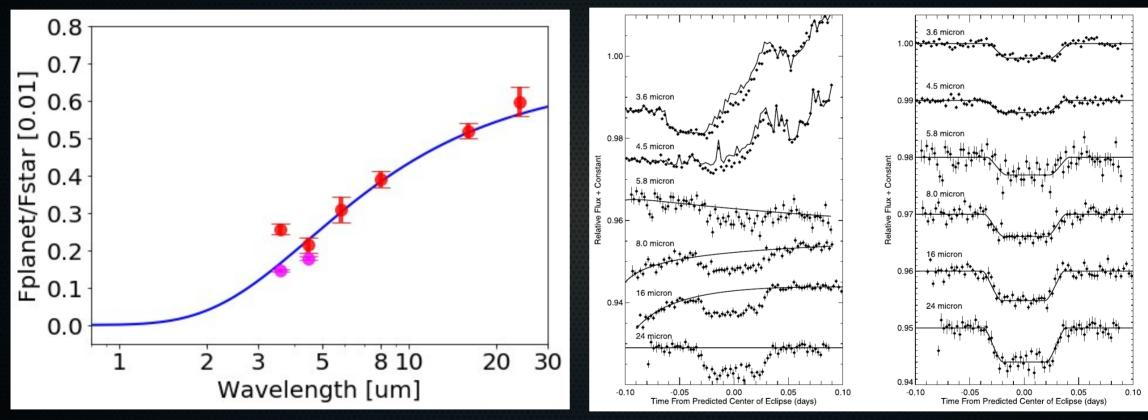
Example: Eclipse observations of HD189733 b



Charbonneau et al 2008



Example: Eclipse observations of HD189733 b



Charbonneau et al 2008 + Knudsen et al 2012



Removing Instrument Systematics

- Create a detailed instrument model which includes all effects
 - Will most likely require substantial calibration observations
 - Can be time dependent (not captured in model)
 - Might not be complete
- Use a "data driven" approach
 - All necessary information to calibrate the data contained in the data itself
 - Needs substantially less calibration observations
 - Automatically takes care of time variations.
 - Is generic !



Using Causal Data Structures to Calibrate Timeseries Observations



Modeling confounding by half-sibling regression

Bernhard Schölkopf^{a,1}, David W. Hogg^b, Dun Wang^b, Daniel Foreman-Mackey^b, Dominik Janzing^a, Carl-Johann Simon-Gabriel^a, and Jonas Peters^a

^aDepartment of Empirical Inference, MPI for Intelligent Systems, Max Planck Institute for Intelligent Systems, 72076 Tuebingen, Germany; and ^bCenter for Cosmology and Particle Physics, New York University, New York, NY 10003

Edited by Richard M. Shiffrin, Indiana University, Bloomington, IN, and approved April 5, 2016 (received for review June 18, 2015)

We describe a method for removing the effect of confounders to reconstruct a latent quantity of interest. The method, referred to as "half-sibling regression," is inspired by recent work in causal inference using additive noise models. We provide a theoretical justification, discussing both independent and identically distributed as well as time series data, respectively, and illustrate the potential of the method in a challenging astronomy application. a conference presentation (8). Proofs that are contained in ref. 8 have been relegated to *Supporting Information*.

Half-Sibling Regression

Suppose we are interested in the quantity Q, but, unfortunately, we cannot observe it directly. Instead, we observe Y, which we think of as a degraded version of Q that is affected by noise N. Clearly, without knowledge of N, there is no way to recover Q. However, we

Publications of the Astronomical Society of the Pacific, 128:094503 (13pp), 2016 September © 2016. The Astronomical Society of the Pacific. All rights reserved. Printed in the U.S.A.

doi:10.1088/1538-3873/128/967/094503



OPEN ACCESS

A Causal, Data-driven Approach to Modeling the *Kepler* Data

Dun Wang¹, David W. Hogg^{1,2,3}, Daniel Foreman-Mackey^{4,6}, and Bernhard Schölkopf⁵ ¹ Center for Cosmology and Particle Physics, Department of Physics, New York University, New York, NY, USA; david.hogg@nyu.edu ² Center for Data Science, New York University, New York, NY, USA; david.hogg@nyu.edu ³ Max-Planck-Institut für Astronomie, Heidelberg, Germany ⁴ Astronomy Department, University of Washington, Seattle, WA 98195, USA ⁵ Max-Planck-Institut für Intelligente Systeme, Tübingen, Germany *Received 2015 December 30; accepted 2016 March 21; published 2016 June 23*

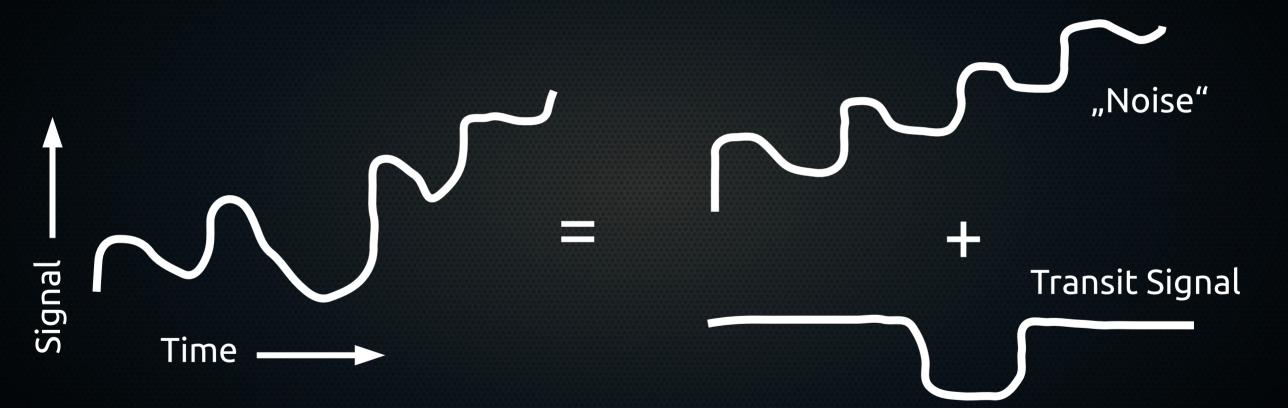
Abstract

Astronomical observations are affected by several kinds of noise, each with its own causal source; there is photon noise, stochastic source variability, and residuals coming from imperfect calibration of the detector or telescope.


Look out for Sammland et al 2020 (submitted to A&A) for an aplication of this method to VLT/SPHERE observations.

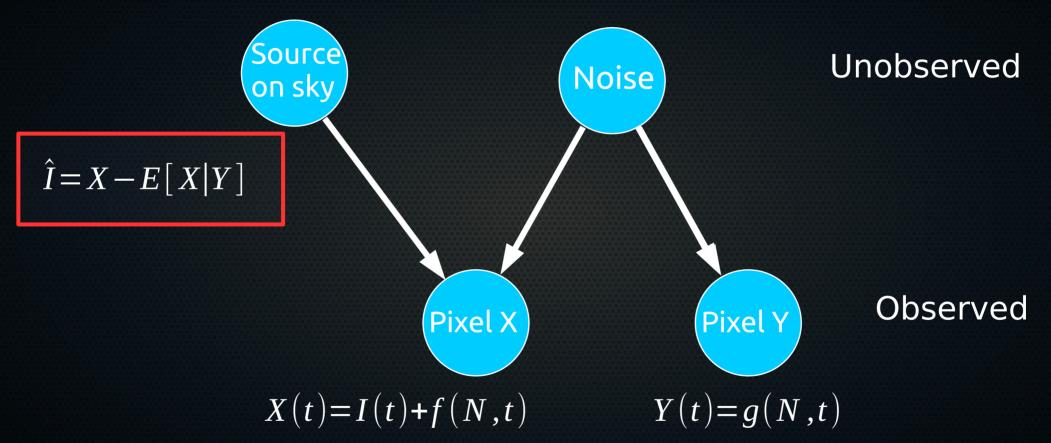


Additive Noise Model




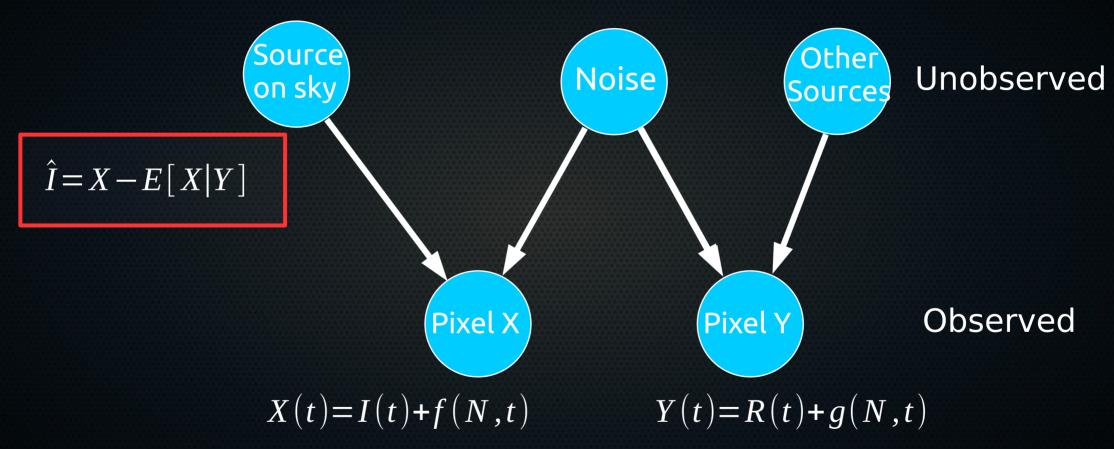








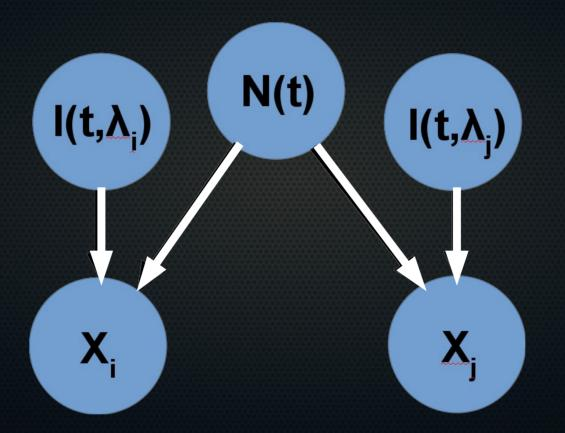






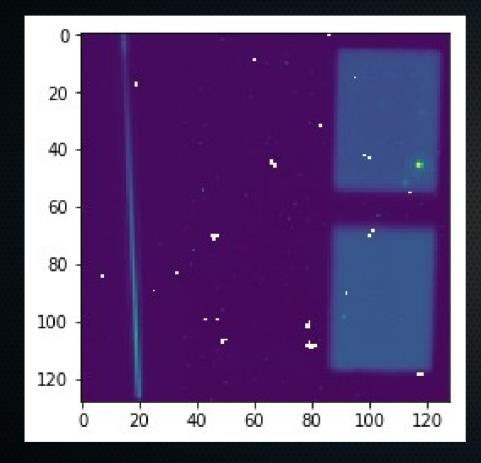


Calibration of trAnsit Spectroscopy using CAusal Data



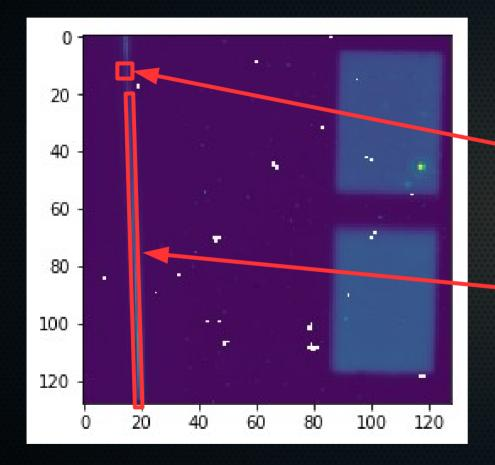


Using CASCADe on Spitzer data





Using CASCADe on Spectroscopic Data

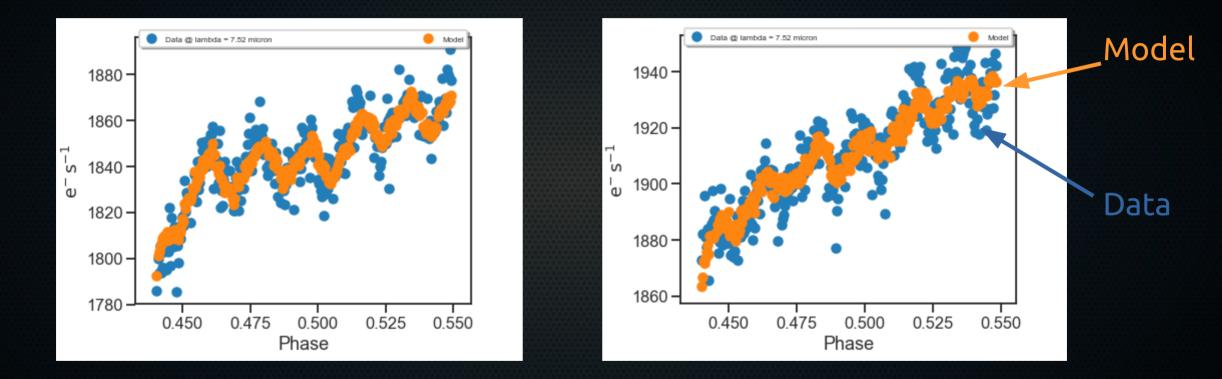


Pixel from which the signal is extracted

Pixels used to construct regression model



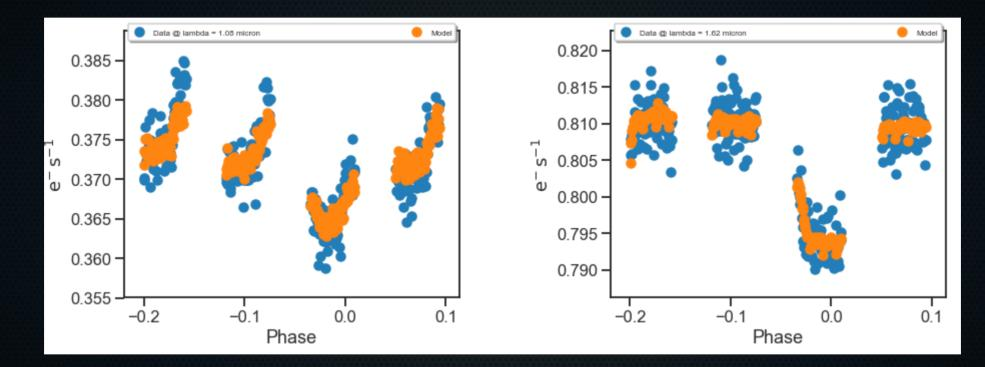
A Causal Noise Model of HD189733 b Eclipses with <u>Spitzer</u>



Same wavelength, two different Eclipse Observations



A Causal Noise Model of a WASP 19 b Transit with <u>HST</u>

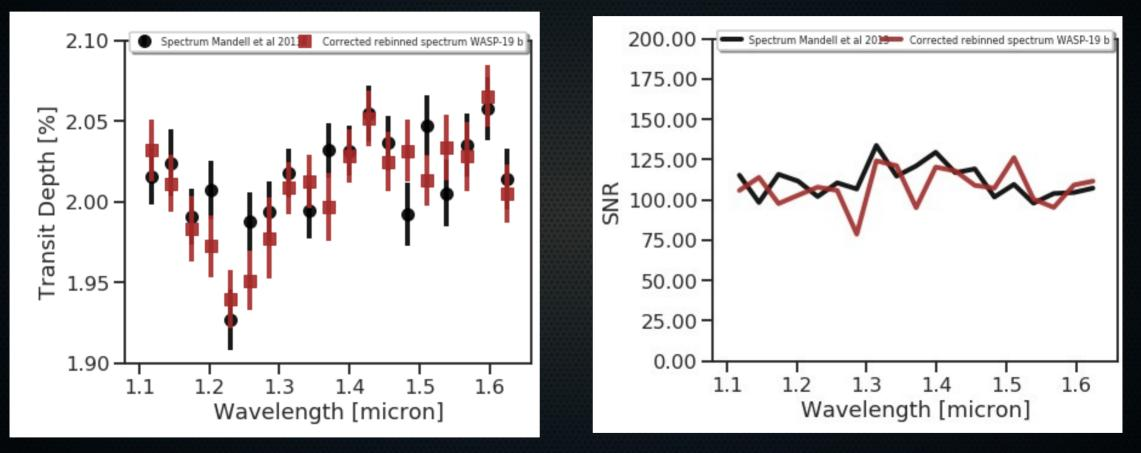


Same Transit Observation, different wavelengths

Astronomical Time Series 2019, Heidelberg



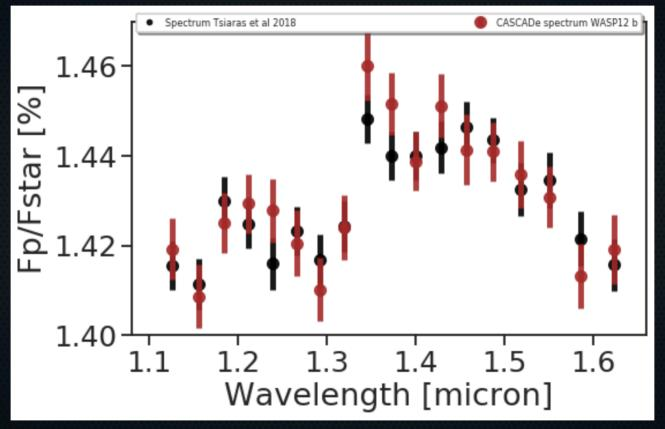
WASP 19 b "final" transit spectrum



See also Mandell et al 2013



WASP 12 b "final" Transit Spectrum



See also Tsiaras et al 2018; based on HST WFC3 observations in "scanning mode" of 3 transits.

ARIEL Science Meeting ESTEC



CASCADe

- Can handle spectroscopic data from different observatories, with different instruments and observing modes (includes JWST).
- Performs optimal extraction, precise image registration and rebinning to construct spectral timeseries.
- Current version only for fixed T₀
- Public release of the code and documentation planned before end of H2020 funding period.
- Uniform catalog of HST and Spitzer spectra and analysis results is being created.